MINUTES OF THE 96th MEETING OF THE CONVENTION CENTER AUTHORITY OF THE METROPOLITAN GOVERNMENT OF NASHVILLE & DAVIDSON COUNTY

The 96th meeting of the Convention Center Authority of the Metropolitan Government of Nashville and Davidson County (CCA) was held on September 3, 2020 at 9:00 a.m. – Virtual Zoom Meeting.

AUTHORITY MEMBERS PRESENT: Marty Dickens, *Robert Davidson, Irwin Fisher, Barrett Hobbs, *David McMurry, Seema Prasad, Randy Rayburn and Leigh Walton

AUTHORITY MEMBERS NOT PRESENT: Vonda McDaniel

OTHERS PRESENT: Charles Starks, Charles Robert Bone, Heidi Runion, Brian Ivey, Jasmine Quattlebaum, Donna Gray and Cara Lippman

Chair Marty Dickens opened the meeting for business at 9:01 a.m. and stated that a quorum was present.

ACTION: Appeal of Decisions from the Convention Center Authority of the Metropolitan Government of Nashville and Davidson County – Pursuant to the provisions of § 2.68.030 of the Metropolitan Code of Laws, please take notice that decisions of the Convention Center Authority may be appealed if and to the extent applicable to the Chancery Court of Davidson County for review under a common law writ of certiorari. These appeals must be filed within sixty days after entry of a final decision by the Authority. Any person or other entity considering an appeal should consult with private legal counsel to ensure that any such appeals are timely and that all procedural requirements are met.

The Convention Center Authority thanked Leigh Walton for her dedicated service to the Board (Attachment #1) and there was discussion.

ACTION: Irwin Fisher made a motion to approve the 95th Meeting Minutes of July 16, 2020. The motion was seconded by Randy Rayburn and approved unanimously by the Authority.

The next regularly scheduled meeting is scheduled for Thursday, October 15, 2020 at 9:00 am.

Charles Starks and Jasmine Quattlebaum provided information on the RFP Valet Parking Services (Attachments #1 and #2) and there was discussion.

ACTION: Irwin Fisher made a motion [i] accepting the recommendation of the evaluation committee and [ii] authorizing Charles Starks to negotiate and execute an agreement with Parking Management Company for valet parking services on substantially the same terms as set forth in the RFP and considered this day. The motion was seconded by Randy Rayburn and approved unanimously by the Authority.

*Denotes the arrival of Robert Davidson

Charles Starks and Jasmine Quattlebaum provided information on the RFP Composting Services (Attachments #1 and #3) and there was discussion.

ACTION: Seema Prasad made a motion [i] accepting the recommendation of the evaluation committee and [ii] authorizing Charles Starks to negotiate and execute an agreement with The Compost Co. for composting services on substantially the same terms as set forth in the RFP and considered this day. The motion was seconded by Irwin Fisher and approved unanimously by the Authority.

Charles Starks and Jasmine Quattlebaum provided a DBE Update (Attachment #1) and there was discussion.

*Denotes the arrival of David McMurry

Charles Starks and Brian Ivey provided an update on Lost Business due to COVID-19 (Attachment #1) and there was discussion.

Charles Starks provided an update on STR, LLC Statistics for Davidson County and downtown hotels (Attachment #1) and there was discussion.

Charles Starks and Heidi Runion provided a Financial Forecast update (Attachment #1) and there was discussion.

Charles Starks presented an update on Tax Collections (Attachment #1) and there was discussion.

With no additional business, the Authority unanimously moved to adjourn at 9:38 a.m.

Respectfully submitted,

Charles L. Starks President & CEO Convention Center Authority

Approved:

Marty Dickens, Chair CCA 96th Meeting Minutes of September 3, 2020



Appeal of Decisions from the Convention Center Authority-Appeal of Decisions from the Convention Center Authority-Pursuant to the provisions of § 2.68.030 of the Metropolitan Code of Laws, please take notice that decisions of the Convention Center Authority may be appealed if and to the extent applicable to the Chancery Court of Davidson County for review under a common law writ of certiorari. These appeals must be filed within sixty days after entry of a final decision by the Authority. Any person or other entity considering an appeal should consult with private legal counsel to ensure that any such appeals are timely and that all procedural requirements are met.



2













4














9




LMG FY20 4th Quarter DBE Participation Dollars Spent

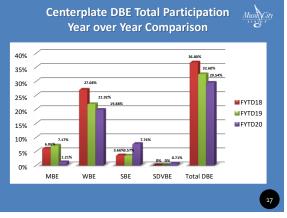
DBE Classification	DBE Dollars Spent:	
Total Minority Business Enterprise	\$0 (0%)	
Total Woman Owned	\$0 (0%)	
Total Small Business	\$1,563 (29.33%)	
Total DBE Participation	\$1,563 (29.33%)	
Total Non Diversity Business	\$3,765 (70.67%)	

10

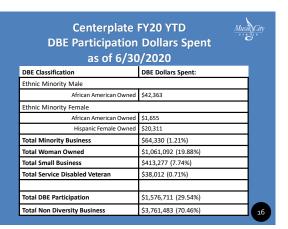
LMG FY20 YTD DBE Participation Dollars Spent as of 6/30/2020								
DBE Classification	DBE Dollars Spent:							
Total Minority Business Enterprise	\$0 (0%)							
Total Woman Owned	\$0 (0%)							
Total Small Business	\$259,290 (18.11%)							
Total DBE Participation	\$259,290 (18.11%)							
Total Non Diversity Business	\$1,172,472 (81.89%)							


Centerplate FY20 DBE Participatio			lush C
0.00% Total Participat		versity Large Business	
31.44%	Small 6	lusiness Enterprise	
	= Woma	n Owned Business	
	68.56% = Total F	emale Ethnic Minority	
	Total N	fale Ethnic Minority	
	Service	Disabled Veteran	
DBE PARTICIPATION SUMMARY: FY20 Goal 25%	% OF TOTAL	# OF COMPANIES	
MINORITY OWNED BUSINESS	0.00%	3	
WOMAN OWNED BUSINESS	31.44%	6	
SMALL BUSINESS ENTERPRISE	0.00%	2	
SERVICE DISABLED VETERAN	0.00%	1	
TOTAL	31.44%	12	






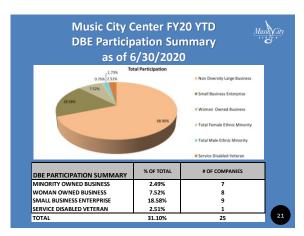
Centerplate FY2 DBE Participation	
DBE Classification	DBE Dollars Spent:
Ethnic Minority Male	-
African American Owned	\$0
Ethnic Minority Female	
African American Owned	\$0
Hispanic Female Owned	\$0
Total Minority Business	\$0
Total Woman Owned	\$281 (31.44%)
Total Small Business	\$0
Total Service Disabled Veteran	\$0
Total DBE Participation	\$281 (31.44%)
Total Non Diversity Business	\$612 (68.56%)



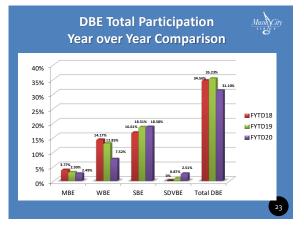




19



21




Music City Center FY20 4th Quarter **DBE Participation Dollars Spent**

DBE Classification	DBE Dollars Spent:
DBE Classification	DBE Dollars Spent:
Ethnic Minority Male	
African American Owned	\$26,151
Ethnic Minority Female	
African American Owned	\$9,000
Hispanic Female Owned	\$0
Total Minority Business	\$35,151 (2.42%)
Total Woman Owned	\$13,419 (0.92%)
Total Small Business	\$12,967 (0.89%)
Total Service Disabled Veteran	\$0
Total DBE Participation	\$61,537 (4.24%)
Total Non Diversity Business	\$1,391,039 (95.76%)


20

Music City Center FY20 YTD DBE Participation Dollars Spent as of 6/30/2020 DBE Dollars Spent: DRF Classification

DBE Classification	DBE Dollars Spent:	
Ethnic Minority Male		
African American Owned	\$134,591	
Ethnic Minority Female		
African American Owned	\$36,000	
Hispanic Female Owned	\$22,363	
Total Minority Business	\$192,954 (2.49%)	
Total Woman Owned	\$583,324 (7.52%)	
Total Small Business	\$1,441,765 (18.58%)	
Total Service Disabled Veteran	\$194,970 (2.51%)	
Total DBE Participation	\$2,413,012 (31.10%)	
Total Non Diversity Business	\$5,344,954 (68.90%)	22





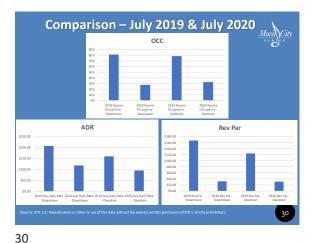


MCC Year End 2020 DBE Vendors A.J. BUSINESS SUPPLY (SBE) MYPER PRINTING (A BLINK MARKETING (WBE) NATASHA BLACKSHEAR (AAFBE) COMPOST COMPANY (SBE) NET TANGO (SBE) INTRACT CARPET SALES CO (W/RE) REBUILDING MAINTENANCE CO CONVENTION PRODUCTION RIGGING (SBE) PREMIUM FLOOR CARE DRE PAYMENTS (WRF) CRAWFORD DOOR SALES (SBE) SOLAREN RISK MANAGEMENT (SDVRE) ION EMPLOYER SERVICES (AAMBE) SUNSET MARKETING (WBE) DKZ, INC. (SBE) TANDEM CONSTRUCTION (SRE) GUY BROWN INTERRIORS LLC (HAFBE) THE AWARD CENTER (WBE) HOSKINS & COMPANY (AAMBE) WIRELESS PLUS (SBE) RO PRO PRESSURE WASHING (SBE) AAMBE – African American Male Business AAFBE – African American Female Business HAFBE – Hispanic American Female Business SDVBE – Service Disabled Veteran Business WBE – Vomen Owned Business SBE – Small Business INDUSTRIAL STAFFING (WRF) INQUIRES, INC. (WBE) IARVIS SIGNS (WRF) M & P SERVICES (AAMBE) MED-STAR MEDICAL (SBE)

26

CANCELED EVENTS (as of 8.27.2020)									
Groups	Attendees	Hotel Room Nights	*Contracted MCC Revenue	Direct Economic Impact					
104	392.7K	392.9K	\$18.9M	\$425.8M					
CANCELED EVENTS (as of 7.16.2020)									
Groups	Attendees	Hotel Room Nights	*Contracted MCC Revenue	Direct Economic Impact					
78	342K	320.8K	\$14M	\$357.9M					
*Does not inc As of 8.27.2020	lude on-site reve	nues		28					

28



		-								-	
COMMITMENT TO LOCAL HIRING	JAN	FEB	MAR	APR	MAY	JUN	JUL	AUG	SEP	ост	NC
otal FTEs GOAL: 300											


79

686 698

577

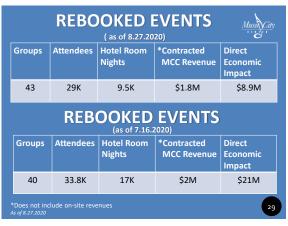
OMNI 2020 Local Participation*

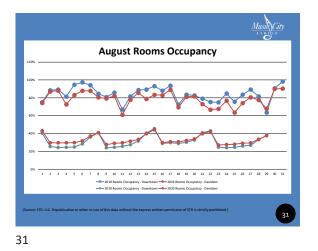
FTEs (40 hours) Resident Davidson County Goal: 200 514 OMNI 2020 DBE Participation*

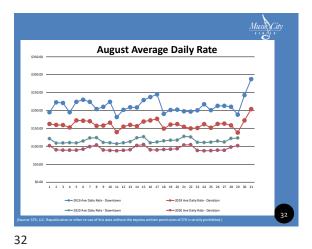


27

FTEs (40 hours) Residents of Nashville Metropolitan Statistica Area Goal: 250



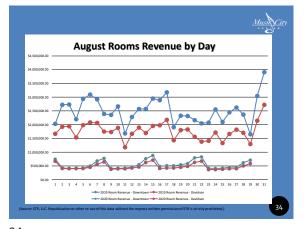




<figure><figure><figure><figure>

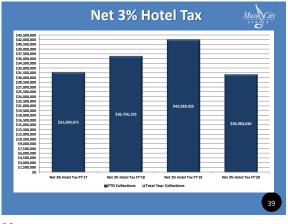
33

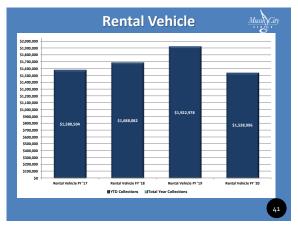
Y2021	Vear	End							
12021									
FY21 Year End Forecast									
	Current YE FY21 Forecast	Previous YE FY21 Forecast	Forecast Variance	FY21 Budget	Current Forecast vs. Budget				
Revenue									
Rental	\$1,158,956	\$1,414,847	-\$255,891	\$6,624,304	-\$5,465,348				
F&B	\$3,666,904	\$4,695,041	-\$1,028,137	\$30,520,600	-\$26,853,696				
Parking	\$3,523,633	\$4,067,618	-\$543,985	\$7,508,907	-\$3,985,274				
Utilities	\$248,905	\$327,065	-\$78,160	\$2,005,500	-\$1,756,595				
Technology	\$373,734	\$441,732	-\$67,998	\$2,351,601	-\$1,977,867				
Security	\$288,603	\$317,535	-\$28,933	\$1,415,710	-\$1,127,108				
Rigging	\$126,211	\$232,573	-\$106,362	\$842,605	-\$716,394				
Audio/Visual	\$17,353	\$153,492	-\$136,139	\$408,378	-\$391,025				
Facilities	\$27,074	\$36,220	-\$9,146	\$303,993	-\$276,919				
Other	\$414,520	\$598,678	-\$184,158	\$895,302	-\$480,782				
Revenue	\$9,845,892	\$12,284,801	-\$2,438,909	\$52,876,900	-\$43,031,008				
Expense									
Utilities	\$4,129,536	\$4,257,700	-\$128,164	\$4,546,100	-\$416,564				
Event Related	\$260,673	\$287,868	-\$27,195	\$2,278,300	-\$2,017,628				
MCC Labor	\$11,207,746	\$11,903,532	-\$695,786	\$13,739,900	-\$2,532,154				
F&B Labor	\$5,664,147	\$5,842,320	-\$178,173	\$11,636,394	-\$5,972,247				
F&B COGS	\$669,197	\$849,802	-\$180,606	\$5,524,229	-\$4,855,032				
Other	\$6,515,439	\$6,778,335	-\$262,896	\$12,108,077	-\$5,592,638				
Expense	\$28,446,737	\$29,919,557	-\$1,472,820	\$49,833,000	-\$21,386,263				
Gain/(Loss)	-\$18.600.845	-\$17.634.756	-\$966.089	\$3.043.900	-\$21.644.745				



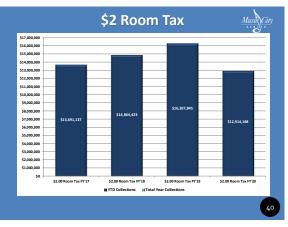


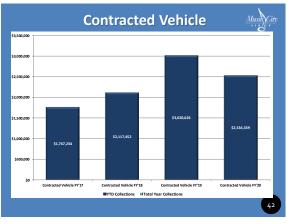
			llections T (excluc	les TDZ)			-	0
	2/5 of 5% Occupancy Tax	Net 1% Occupancy Tax	\$2 Room Tax	Contracted Vehicle Tax	Rental Vehicle Tax	Campus Tax	Total	Variance to FY 19-20
July	\$2,589,786	\$1,163,092	\$1,542,238	\$374,970	\$146,689	\$1,643,485	\$7,460,260	13.91%
August	\$2,565,727	\$1,007,072	\$1,508,596	\$283,622	\$210,480	\$1,769,959	\$7,345,456	11.29%
September	\$2,764,923	\$1,253,699	\$1,471,867	\$318,931	\$169,672	\$1,838,470	\$7,817,561	15.79%
October	\$2,886,604	\$1,287,626	\$1,460,314	\$330,941	\$132,845	\$1,927,126	\$8,025,455	-0.86%
November	\$2,961,757	\$1,345,953	\$1,583,215	\$286,254	\$236,931	\$1,619,324	\$8,033,435	44.22%
December	\$1,795,863	\$754,436	\$1,176,395	\$243,736	\$122,152	\$1,072,234	\$5,164,815	-13.55%
January	\$1,908,874	\$834,553	\$1,206,733	\$256,777	\$154,728	\$1,652,359	\$6,014,025	16.63%
February	\$1,767,130	\$756,685	\$1,102,275	\$239,610	\$90,426	\$1,759,158	\$5,715,285	-4.17%
March	\$1,128,290	\$508,385	\$723,200	\$126,638	\$141,063	\$666,363	\$3,293,938	-54.24%
April	\$239,940	\$119,970	\$246,543	\$11,067	\$18,608	\$8,050	\$644,178	-92.35%
May	\$289,390	\$144,695	\$323,918	\$25,572	\$40,641	\$11,297	\$835,513	-90.06%
June	\$609,140	\$300,045	\$568,891	\$36,222	\$74,761	\$47,524	\$1,636,584	-77.64%
YTD Total	\$21,507,424	\$9,476,212	\$12,914,188	\$2,534,339	\$1,538,996	\$14,015,348	\$61,986,507	-24.41%

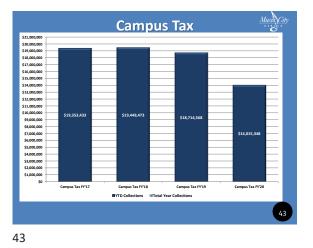




	ourism Tax C	ollections	
	FY 2019	FY 2020	Variance
2/5 of 5% Occupancy Tax	\$2,619,178	\$609,140	-76.74%
Net 1% Occupancy Tax	\$1,168,966	\$300,045	-74.33%
\$2 Room Tax	\$1,418,007	\$568,891	-59.88%
Contracted Vehicle	\$262,875	\$36,222	-86.22%
Rental Vehicle	\$183,159	\$74,761	-59.18%
Campus Sales Tax	\$1,666,415	\$47,524	-97.15%
TDZ Sales Tax Increment	\$0	\$0	0.00%
Total Tax Collections	\$7,318,599	\$1,636,584	-77.64%
MCC Portion of Year-to-Dat			
	FY 2019	FY 2020	Variance
/ / *** *			
2/5 of 5% Occupancy Tax	\$29,055,748	\$21,507,424	-25.98%
Net 1% Occupancy Tax	\$29,055,748 \$12,983,187	\$21,507,424 \$9,476,212	-25.98% -27.01%
Net 1% Occupancy Tax \$2 Room Tax	\$29,055,748 \$12,983,187 \$16,307,845	\$21,507,424 \$9,476,212 \$12,914,188	-25.98% -27.01% -20.81%
Net 1% Occupancy Tax \$2 Room Tax Contracted Vehicle	\$29,055,748 \$12,983,187 \$16,307,845 \$3,020,626	\$21,507,424 \$9,476,212 \$12,914,188 \$2,534,339	-25.98% -27.01% -20.81% -16.10%
Net 1% Occupancy Tax \$2 Room Tax Contracted Vehicle Rental Vehicle	\$29,055,748 \$12,983,187 \$16,307,845 \$3,020,626 \$1,922,978	\$21,507,424 \$9,476,212 \$12,914,188 \$2,534,339 \$1,538,996	-25.98% -27.01% -20.81% -16.10% -19.97%
Net 1% Occupancy Tax \$2 Room Tax Contracted Vehicle Rental Vehicle Campus Sales Tax	\$29,055,748 \$12,983,187 \$16,307,845 \$3,020,626 \$1,922,978 \$18,714,568	\$21,507,424 \$9,476,212 \$12,914,188 \$2,534,339 \$1,538,996 \$14,015,348	-25.98% -27.01% -20.81% -16.10% -19.97% -25.11%
Net 1% Occupancy Tax \$2 Room Tax Contracted Vehicle Rental Vehicle	\$29,055,748 \$12,983,187 \$16,307,845 \$3,020,626 \$1,922,978	\$21,507,424 \$9,476,212 \$12,914,188 \$2,534,339 \$1,538,996	-25.98% -27.01% -20.81% -16.10% -19.97%







\$82,004,952 .000.00 75,000,000 \$74,874,550 \$68,091,979 70,000,000 is,000,000 60.000.000 \$19,353,43 55,000,000 000.000 45,000,000 0,000,000 35,000,000 0,000,000 \$63,290,384 \$55,426,07 25,000,000 \$48,738,54 47,971,15 0,000,000 \$15,000,000 0,000,000 \$5,000,000 \$0 Total FY'17 ■YTD Collections Total FY'18 Total Year Collections Campus YTD Collections Campus YTD Collections Total Year 44

44

45





RFP Intent to Award Summary Sheet for the Music City Center

RFP: 107-2020 Valet Parking

Selected Vendor:

Parking Management Company

Compensation and Cost:

	1	Year1		Year2		Year3		Year4		'ear 5
Valet Parker per Hour	\$	26.00	\$	26.00	\$	26.00	\$	28.00	\$	28.00
Valet Supervisor per Hour	\$	26.00	\$	26.00	\$	26.00	\$	28.00	\$	28.00

Term:

Three (3) year term With two (2) one year options to renew

DBE participation:

N/A

Other Vendors that Submitted Bids:

No other bids submitted



RFP Intent to Award Summary Sheet for the Music City Center

RFP:

103-2020 Composting Services Selected Vendor: The Compost Co.

Compensation and Cost:

	Year1		Year2		Year3		Year4		Year 5		
	3 Cubic Yard Dumpster										
Compost Operations*	\$	125.00	\$	125.00	\$	125.00	\$	125.00	\$	125.00	
Monthly Rental Contianer Fee**	\$	50.00	\$	50.00	\$	50.00	\$	50.00	\$	50.00	
Disposal Fee	\$200 + 125% tipping fee										
Contianer Sanitizer Fee*	\$	10.00	\$	10.00	\$	10.00	\$	10.00	\$	10.00	
	10 Cubic Yard Dumpster										
Compost Operations*	\$	450.00	\$	450.00	\$	450.00	\$	450.00	\$	450.00	
Monthly Rental Contianer Fee**	\$	450.00	\$	450.00	\$	450.00	\$	450.00	\$	450.00	
Disposal Fee		\$200 + 125% tipping fee									
Contianer Sanitizer Fee*	\$	30.00	\$	30.00	\$	30.00	\$	30.00	\$	30.00	

* Price/container/collection

* *Price/container/month

Term:

Three (3) year term With two (2) one year options to renew

DBE participation:

The Compost Company is a SBE

Other Vendors that Submitted Bids:

No other bids submitted